

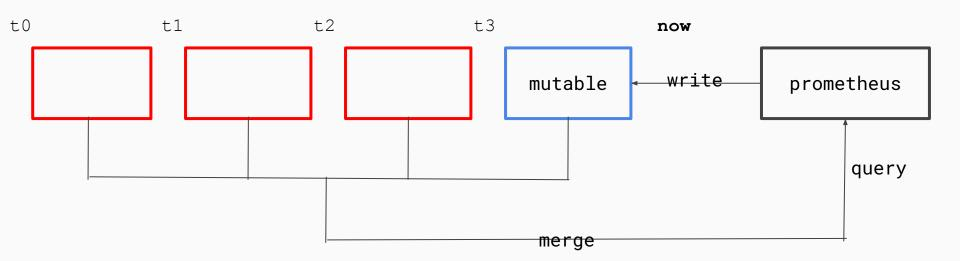
Backups

Goutham Veeramachaneni Student @ IIT Hyderabad, India ex-intern @ CoreOS

🐑 putadent



2.0 Structure



Snapshots

BACKUPS ARE HEEEERE!

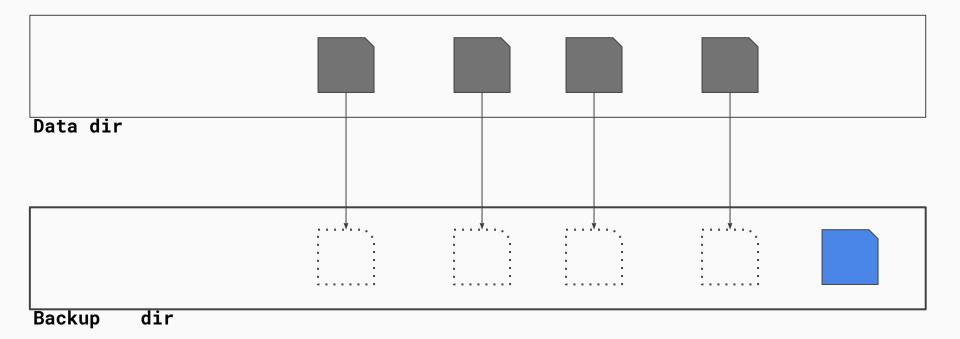
Step 1: Stop mutation and "save" the block (hard-link)

Step 2: Persist in-memory blocks

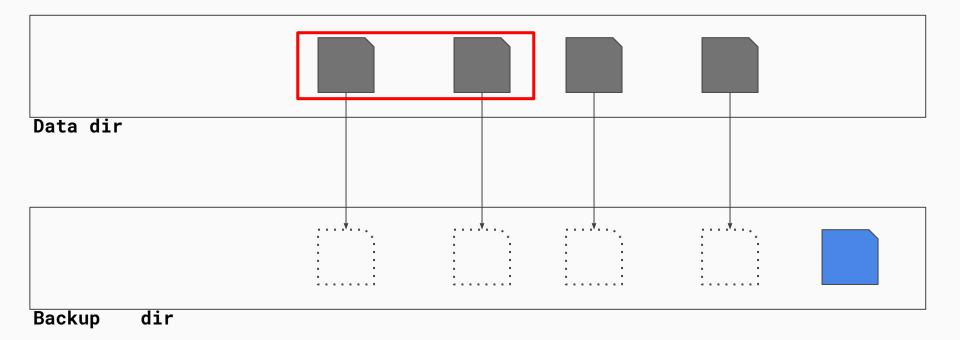
Step 3: Restart mutation

Step 3: Backup the data lazily and safely

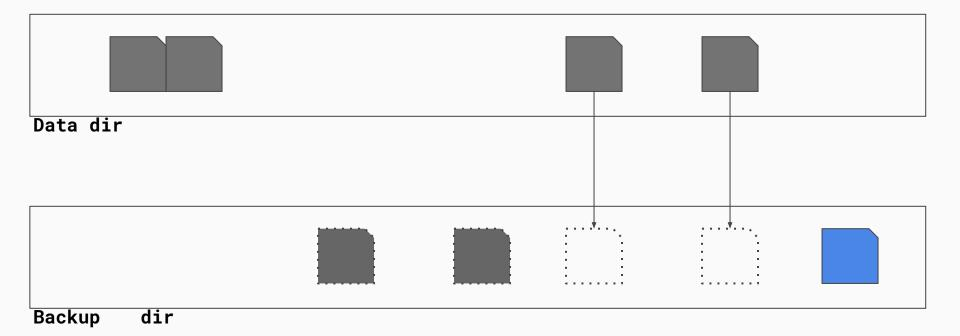
How it works



How it works



How it works



Tooling!

TODO! Contributions welcome! Please talk to me!

https://github.com/prometheus/tsdb/issues/107

Demo - Restore (:P)

POST /api/v2/admin/tsdb/snapshot

GO GO GO! USE 2.0!